# CHAMPMAN 0102.CO.UK





Password

User Name

Forum

FAQ Calendar Forum Actions

Advanced Search

♠ Forum 

Archived Threads 

Change Start Date / Year

Results 1 to 25 of 99 Page 1 of 4 1 2 3 4 Last >>

Log in

Thread: Change Start Date / Year

Thread Tools▼

13-02-13, 04:09 PM

Golly o

**Reserve Team Player** 

Join Date: Location: Posts:

15-10-12 Grantham 381

**Change Start Date / Year** 

As everyone probably knows the 3.9.68 patch was also a data update for the 2002-03 season as there was a 2 year gap between 01-02 and Championship Manager 4. As this is the case I wanted to start in the year 2002, but when I use Flex2 or Tapani it changes everyones DOB so for instance Ashley Cole is born in 1981 instead of 1980 and so on. Now, I know in the past I had the game starting in 2002 but without the players being a year younger.

Any ideas how I can achieve this? Thanks in advance.

□ 13-02-13, 04:10 PM

Coys o

First Team Player

Join Date: Posts:

03-03-12 3,312

Download a tapani patch mate

☐ 13-02-13, 04:11 PM

Coys o

First Team Player

Join Date: Posts:

03-03-12 3,312

You can set the start year on there and DOB's remain the same

13-02-13, 04:17 PM

Cam F 0 VIP

Join Date: Posts:

03-03-12 2,949

Or use this to change the years by 1 http://www.champman0102.co.uk/downlo...?do=file&id=92

and then use flex to change the year in the game.

This is better for those who don't want player develpement affected or other benefits of Tap patches & simply want the game the way it was intended but with year changed.



13-02-13, 04:38 PM

#5

Golly o

Reserve Team Player

Join Date: Location: Posts: 15-10-12 Grantham 381

I don't know where I was going wrong before. Maybe because I used to Year Start tool on Flex? Anyway, thanks.

13-02-13, 04:39 PM

#6

Golly o

Reserve Team Player

Join Date: Location: Posts: 15-10-12 Grantham 381

Although it does screw up player and competition history :-(

13-02-13, 04:59 PM

#7

Golly o

**Reserve Team Player** 

Join Date: Location: Posts: 15-10-12 Grantham 381

I've gone with the option of using Flex2 Year Start tool and CMStaff as this will allow me to add young players missing in the game with accurate DOBs. You know the issue, where you add a players and because he was born after X (some time in 1987) the game throws a mardy and has him being born in 1980.

10-07-13, 03:28 PM

#8

Jez o

**Decent Young Player** 

Join Date: Location: Posts: 20-04-13 Ingerland 59

#### Is it possible to have the default start year but with certain patch features?

Is it possible to get your 7 subs and loans between top flight clubs etc but starting in the default year? I'm working on updating the original .68 database but to be honest, I don't really want to be playing in 2010 when I'm actually playing the game as though it were a decade earlier...

10-07-13, 03:34 PM

15-12-11

Dermotron O Sir Mergements Director Manager VIP Captain

Join Date: Location: Posts:

Your Mother 29,995

Most of Flex 2 or JL Patch allows the changes but on a individual basis. Like you can select what changes to make instead of just applying whatever the patch does.

Champman0102.co.uk Facebook Page

**November 2020 Data Update Out Now** 

■ 10-07-13, 03:42 PM #10

Decent Young PlayerJoin Date:20-04-13Location:Ingerland

Guess I'll have to take this to the Flex/JL Patch thread then cause I'm having no luck with the JL patch. Got as far as being able to pick/choose the options no problem. Left the year as it was at 2001 and selected the majority of the others but now the game crashes the instant I run the exe

■ 10-07-13, 03:47 PM #11

Dermotron •

Sir Mergements Director Manager VIP Captain Join Date: 15-12-11 Location: Your Mother Posts: 29,995

What choices in the JL Patch do you want? You could test leaving out a few.

Then use Flex 2 to change the player restrictions and subs

Champman0102.co.uk Facebook Page

13000 followers and rising

#### **November 2020 Data Update Out Now**

■ 10-07-13, 04:06 PM #12

Jez o

Decent Young Player

Join Date: 20-04-13 Location: Ingerland Posts: 59

These are the options I was looking at:

Not a fan of coloured attributes, not really sure what the beef is about the non-protected contracts (why is that generally considered an issue by people?), and there's nothing more annoying than having someone on your shortlist and then finding out they've moved without ever knowing someone else had even bid for him so not a fan of the hiding private bids things but yeah, that's about it really. (not sure what the 5 star system does, is it of any use?)

Guessing I'll have to get my head around this Flex 2 thing then. How unkind is it on complete newbies...?

■ 10-07-13, 04:13 PM #13

Dermotron O Sir Mergements Director Manager VIP Captain

Join Date: Location: Posts: 15-12-11 Your Mother 29,995

You've got nearly it all there so wouldn't bother with flex just yet

I'd recommend unticking the last one, 'Remove CD', 'Disable Splash' and see how that goes

Champman0102.co.uk Facebook Page 13000 followers and rising

**November 2020 Data Update Out Now** 

■ 10-07-13, 04:18 PM #14

Jez O
Decent Young Player

Location:
Posts:

I'll give it a whirl. I've uninstalled and reinstalled Champ-Man more times than I've played it now

, 🚝

I had the last one ticked as I was planning on renaming most of the competitions at some point...

■ 10-07-13, 04:23 PM #15

Dermotron o

Join Date: Location:

Join Date:

15-12-11 Your Mother

20-04-13

Ingerland

59

Sir Mergements
Director
Manager
VIP

just copy cm0102.exe into a different folder and copy it back into the Championship Manager 01-02 folder if something doesn't work, save you a lot of time

Champman0102.co.uk Facebook Page 13000 followers and rising

#### **November 2020 Data Update Out Now**

■ 10-07-13, 05:37 PM

#16

29,995

Jez o

Captain

**Decent Young Player** 

Join Date: Location: Posts:

Posts:

20-04-13 Ingerland 59

Well, what do you know, it works. Cheers mate. Now just gotta hope that JL can help me out with my player positions issue!

#### ■ 10-07-13, 06:13 PM

#1

Dermotron O Sir Mergements Director Manager VIP

Captain

Join Date: Location: Posts:

15-12-11 Your Mother 29,995

Was thinking about that. Highly unlikely it would work. The players would need to exported, D.O.B's changed and the matched exactly without any club reference. There would be huge amounts that don't match correctly (name changes, accents, ` used instead of ' etc.. Could be a lot of work without much benefit. Like except for yourself or others creating old databases there wouldn't a huge demand for such a tool. And as far as I know one of the things JL couldn't solve with the import/export tool was the player positions as it was either 20 or 0.

Hopefully he can create something, just giving you a heads-up not to be too expectant

Champman0102.co.uk Facebook Page 13000 followers and rising

#### **November 2020 Data Update Out Now**

#### ■ 10-07-13, 06:21 PM

#18

Jez o

Decent Young Player

Join Date: Location: Posts: 20-04-13 Ingerland 59

Was never too expectant in the first place

24-11-13, 12:34 PM

JLa O Backup Player

Join Date: Posts: 02-04-12

Start Year

With Tapani's 2.19 I changed the starting year to 2014. It appears to be working - one season down and no errors what so ever. If it doesn't work, when should the errors begin to appear..?

#### 24-11-13, 12:38 PM

#20

Fods o

Not Needed at the Club

Join Date: Location: Posts: 16-12-11 Australia 11,493

I'm not sure anyone said it wouldn't work in 2014. It should work just fine.

24-11-13, 12:44 PM

JLa o

Join Date: 02-04-12 **Backup Player** Posts: 865

Aha. Then why doesn't it work in 2011-2013..?

24-11-13, 04:45 PM

diole2mcloud o Programmer

Join Date: 04-03-12

Location:

Serbia, Belgrade, Zemun Posts:

euro/world quals...

originally Posted by JLa 🔟

Aha. Then why doesn't it work in 2011-2013..?

26-11-13, 11:21 AM

Salforal o

Join Date: 20-11-13 **Youth Team Player** Posts:

Aha! I just thinking of starting a thread to see if anyone has successfully started a game in July 2013.. I might just try 2014 as well!

15-12-13, 03:03 PM

Ravanelli o Join Date: 15-12-13 **Decent Young Player** Posts: 98

#### How to make a backdate work

Is there any possibility to make a backdate work?

When I change the start year with the Tapani Patch 2.19 to a year previous 2001 (I tested every year of the nineties), the game always crashes when the final draw for the World Cup is made, as there are no teams qualified. When you click on the World Cup Quals, you see that the draw will be made in February 2004 (even when you're game is in 1992). Strangely enough, this is not the case for all the other international tournaments, where the dates are adjusted (e.g. draw for Euroship Quals will be made on February 4th 1994) and they run smoothly.

Is it possible to solve this World Cup problem and for example start a game in 1992 with World Cup Quals draws already made (and also made next time in 1996 en 2000)? I did some testing with games starting in 1992 or 1994 and they run smoothly untill the world cup draw, it is really the only thing that prevents a backdate game. Any solutions? Thanks a lot!

☐ 15-12-13, 04:49 PM

Cam F o Join Date: 03-03-12 Posts: 2,949

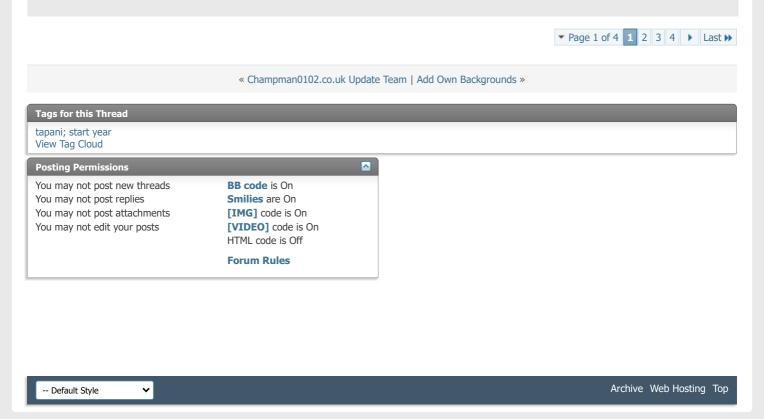
It depends what leagues you include, some work fine with any year selected.

You should be able to set to year 2000 for any league.

Scotland you can't select year 1999 due to league reconstruction which the makers of the game didn't remove so if you select year 98 or 99 the SPL has 10 teams then tries to merge to 12.

From memory there are issues with France and Argentina also.





All times are GMT +1. The time now is 01:49 PM.

Powered by vBulletin® Version 4.2.5 Copyright © 2022 vBulletin Solutions Inc. All rights reserved.

© www.champman0102.co.uk

## CHAMPMAN 0102.CO.UK





Log in

Password

User Name

Forum

FAQ Calendar Forum Actions

Advanced Search

♠ Forum 

Archived Threads 

Change Start Date / Year

Thread: Change Start Date / Year

Thread Tools▼

□ 15-12-13, 07:16 PM

Ravanelli o **Decent Young Player** 

Join Date: Posts:

15-12-13 98

I'd like to go back further, to the beginning of the nineties. Is there a way to design in advance the teams that play the World Cup? I remember some update, starting in 1996, where there were also no world cup quals, but the game automatically drew the real World Cup 1998 groups. Is there some editor in which you can edit everything concerning the world cup (quals)?

15-09-14, 10:58 AM

mrarigold o **Youth Team Player** 

Join Date: Posts:

14-09-14

**Change Start Date** 

Hi all

Can someone help me how to change the start date in CM 01 02 to fx. 2014?

I have just installed the update patch, updating the archive of players to March 2014. However, I don't know how to start a game from 2014 and on.

Does anyone have an answer or a link to a threat? (I couldn't find any myself)

Kind Regards,

15-09-14, 11:03 AM

milo o Director

Join Date: Posts:

02-03-12 3,608

http://www.champman0102.co.uk/downlo...p?do=file&id=1

□ 06-02-15, 01:18 AM

**Hot Prospect for the Future** 

trainor83 o

Join Date:

13-05-12

Location: Warrington 193 Posts:

Join Date:

Posts:

18-05-13

728

#### Game start year

Is there any way i can change the year back to 2001/02 season as i want to play the game from Original database and when i add update for that season the players are really old because i am in season 2014?

■ 06-02-15, 01:37 AM

Fods o

Join Date: 16-12-11 Not Needed at the Club Location: Australia 11,493 Posts:

Are yu using a patch?

Simply renstall the game or remove the patch and game will sart as normal.

Or use the patch to amend the sart date back to 2001/2002

06-02-15, 02:02 AM

ajra21 º **Backup Player** 

how do you get the current date of 2014/2015?

■ 06-02-15, 02:06 AM

Join Date: 16-12-11 Not Needed at the Club Location: Australia 11,493

Tapani Patch or John Locke's tool

06-02-15, 02:08 AM

ajra21 º

Join Date: 18-05-13 **Backup Player** Posts: 728

**Q** Originally Posted by **Fodster** Tapani Patch or John Locke's tool

damn. figured as much. still can't get either to work on the mac with playonmac.

06-02-15, 07:50 PM

trainor83 o Join Date: 13-05-12 **Hot Prospect for the Future** Location: Warrington Posts: 193

cheers will try and change the date with the patch

□ 10-02-15, 01:02 AM

AnthH1992 o Youth Team Player

Join Date: 22-07-12 Posts: 15

Game Start Year Error

How come the game strongly recommends you not to have a start game later than 2010?

If I choose 2014? with the new DB October Update will get errors?

Really dont want to risk it and break the game haha!

10-02-15, 07:23 AM

#30

Fods o

Not Needed at the Club

Join Date: Location: Posts: 16-12-11 Australia 11,493

2014 works just fine

11-02-15, 02:14 PM

#3

trainor83 o

Hot Prospect for the Future

Join Date: Location: Posts: 13-05-12 Warrington 193

if i re patch will it effect the game? As my game is working fine at the moment starting in 2014 season, i just need to load up the original db for the challenges and when i do the players are really old?

Will the game crash or players ages be effected if i run cm patcher 2.19 again?

11-02-15, 08:06 PM

#3

Goofy o

**First Team Player** 

Join Date: Location: Posts: 18-12-11 On the oche 2,840

🐧 Originally Posted by trainor83 📭

if i re patch will it effect the game? As my game is working fine at the moment starting in 2014 season, i just need to load up the original db for the challenges and when i do the players are really old?

Will the game crash or players ages be effected if i run cm patcher 2.19 again?

Easiest option is to have separate databases/installs - there's a tutorial in tech support.

11-02-15, 11:45 PM

#39

Fods o

Not Needed at the Club

Join Date: Location: Posts: 16-12-11 Australia 11,493

**Q** Originally Posted by **Goofy** 

Easiest option is to have separate databases/installs - there's a tutorial in tech support.

Couldnt find the tutorial mate, just answered the same question in another thread so this might help, if it makes sense

Originally Posted by Fodster

You can have two databases going yes but as Arja said you should still be able to play your 2013 game as long as you have the 3.9.68 installed.

For multiple databases:

-Rename your current CM folder eg: C:\Program Files\Championship Manager 01-02 2013

-Then complete a new CM Install, this will install as C:\Program Files\Championship Manager 01-02

The game will always load up data from the originally named folder (Championship Manager 01-02), so to sweth between the two simply rename the original Folder and rename the 2013 back to Championship Manager 01-02 - if thats make sense

I am sure there was a tutorial but I cant find it

■ 12-02-15, 12:21 AM

#4

Goofy o

First Team Player

Join Date: Location: Posts: 18-12-11 On the oche 2,840

Weird..... maybe it got left on the old server?



**Goofy** O First Team Player

Join Date: Location: Posts: 18-12-11 On the oche 2,840

Oh, btw, you dont actually have to 'install' the game second/third/fourth time round, just make a new folder and copy/paste everything from the original folder. To keep things easy i simply change the folder names to what update/patch they have installed then when i want to switch ill rename the original install folder (just add .60 or .68 whatever it is) then change the one im going to use to the regular cm folder description. Hope that makes sense. Ill write or video a new tut at some point, pretty simple once you get used to it.

# ■ 13-02-15, 09:18 AM #42

Fods o

Not Needed at the Club

Join Date: 16-12-11 Location: Australia Posts: 11,493

Didn't even think you could just copy and move the files a Thanks Goof

#### ■ 13-02-15, 10:10 AM #43

ebfatz o

Social Media Bod Former Holy Trinity Member Stories Mod Join Date: Posts: 02-03-12 8.522

I have much the same setup as Goof. As long as the one you want to use is named 'Championship Manager 01/02' you can call the ones you are not using whatever you want.

Some are in my C: drive which I am using currently. Others I have moved to a removable memory card D:

Very easy to have multiple databases on the go at one time.



Sorry.

This Image Is currently Unavailable

#### ■ 13-02-15, 01:44 PM #44

 ajra21 °
 Join Date:
 18-05-13

 Backup Player
 Posts:
 728

**Q** Originally Posted by **ebfatz** 

I have much the same setup as Goof. As long as the one you want to use is named 'Championship Manager 01/02' you can call the ones you are not using whatever you want.

Some are in my C: drive which I am using currently. Others I have moved to a removable memory card D:

Very easy to have multiple databases on the go at one time.





**Former Holy Trinity Member** 

Stories Mod

So, you effectively have multiple separate games of CM.

# ebfatz O Social Media Bod Join Date: 02-03-12 Posts: 8.522

Yep. Easy enough to do and easy enough to switch from one to another.

□ 13-02-15, 03:01 PM

ajra21 ○
Backup Player

Join Date: 18-05-13
Posts: 728

Yep. Easy enough to do and easy enough to switch from one to another.

might try that with the mac to see if i can get a tapani patched game to work properly. applying it to the currently installed game screwed it up but maybe a separate one will work. who knows?

# 21-10-15, 10:13 PM #47 Cookdog1990 O Youth Team Player Join Date: 05-02-13 Posts: 10

#### **Changing Start Year**

Chairman

Hi, i have just downloaded the new october update, however the game still starts in 2001. How do i change it to start in 2015? Thanks

■ 22-10-15, 10:47 AM #48

Mark ○

Join Date: 31-10-11

Posts:

29,427

You need the Tapani Patch to do that.

The most recent (and stable) version is 2.20.1 but you will have to start in the year 2014.

Tapani is currently working on a new patch though which is in beta mode and will allow you to start in 2015.

 mo\_gunner ∘
 Join Date: Posts: 1

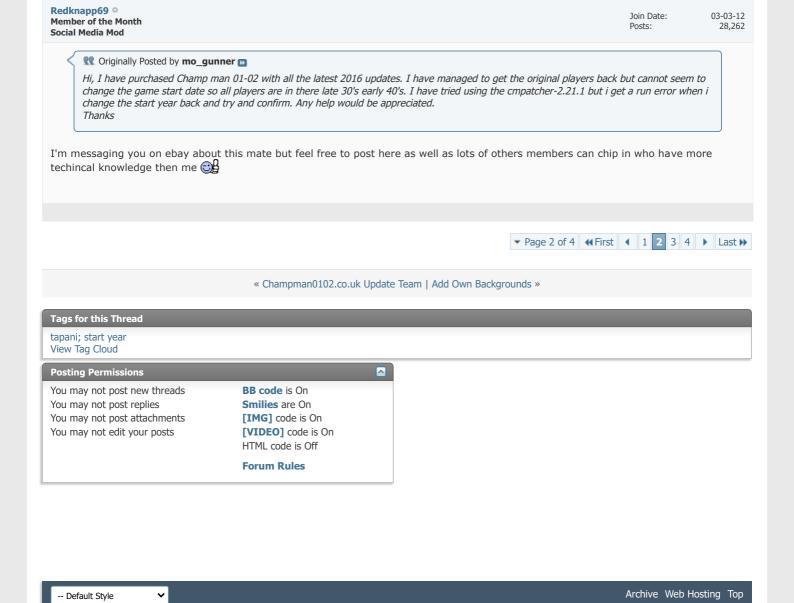
 Youth Team Player
 20-06-16 Posts: 1

#### Change to original start year

Hi, I have purchased Champ man 01-02 with all the latest 2016 updates. I have managed to get the original players back but cannot seem to change the game start date so all players are in there late 30's early 40's. I have tried using the cmpatcher-2.21.1 but i get a run error when i change the start year back and try and confirm. Any help would be appreciated.

Thanks

■ 21-06-16, 11:01 PM #50



All times are GMT +1. The time now is 01:49 PM.

Powered by vBulletin® Version 4.2.5 Copyright © 2022 vBulletin Solutions Inc. All rights reserved.

© www.champman0102.co.uk

## CHAMPMAN 0102.CO.UK





Log in

Password

Forum

FAQ Calendar Forum Actions

Advanced Search

♠ Forum 

Archived Threads 

Change Start Date / Year

User Name



Thread: Change Start Date / Year

Thread Tools▼

#### Dermotron o

22-06-16, 09:21 AM

Sir Mergements Director Manage VIP Captain

Join Date: Location: Posts:

15-12-11 Your Mother 29,995

Originally Posted by mo\_gunner

Hi, I have purchased Champ man 01-02 with all the latest 2016 updates. I have managed to get the original players back but cannot seem to change the game start date so all players are in there late 30's early 40's. I have tried using the cmpatcher-2.21.1 but i get a run error when i change the start year back and try and confirm. Any help would be appreciated. Thanks

Uninstall the cm-2.21.1 patch by clicking on it and ticking uninstall. Then reinstall it but set the start year to 2001

Champman0102.co.uk Facebook Page

13000 followers and rising

**November 2020 Data Update Out Now** 

#### 07-07-16, 08:44 PM

mb82 0

Youth Team Player

Join Date: Posts:

18-04-16

#### **Change Starting Year**

I've recently got the game and I've got the 'cmpatcher-2.21.1' file downloaded onto my PC. However, when I go into it, I can change the year but it won't save. Why is that? Any idea what I'm doing wrong??

#### ■ 08-07-16, 12:04 AM

Fods 0

Not Needed at the Club

Join Date: Location: Posts:

16-12-11 Australia 11,493

Run the patcher and the game as administrator

Make sure you apply changes after making them

20-11-16, 07:16 PM

**Youth Team Player** 

Join Date: Posts:

06-01-16

#### Game starts in 2001

Ive loaded the game with the update which worked but it still starts in 2001. what can i do? thanks!

20-11-16, 07:57 PM

AMC o Join Date: 02-03-12 **CML Mod** Posts: 8,399 Official Challenges Team

It will do, you've got to install the tapani patch in order to change the start year.

20-11-16, 11:13 PM

caz7984 º **Youth Team Player** 

Join Date: 06-01-16 Posts:

sorry, shouldve said, id already done that and its still on 2001

20-11-16, 11:15 PM

Fods o

Join Date: 16-12-11 Not Needed at the Club Location: Australia Posts: 11,493

Open the patch and change the start year.

Dont get confused between the 3.9.68 patch and the tapani patch, two different things

20-11-16, 11:33 PM

caz7984 o

Join Date: 06-01-16 **Youth Team Player** Posts: 37

nice one, hadnt opened the patch yet

■ 10-12-16, 12:57 AM

Harmdrago o

Join Date: 17-08-16 Youth Team Player Posts:

year

so i install the data patch from october and when i go to past winners from premier league they are right but the year is wrong (2) is that normal=?

28-03-17, 09:51 PM

simontreanor o Join Date: 01-08-16 **Youth Team Player** Posts:

#### Error when changing game date

Hi,

On the CM 89/90 patch I'm working on, when I change the start date to 1989, I get the error "euro\_champ..cpp 837" when the game is initialising. It doesn't stop the game starting, but it causes it to crash in about December of the first season.

Does anyone know how to fix this? It doesn't occur when the start date is 2001.

Thanks, Simon

26-04-17, 08:53 AM

**Dermotron** o

**Sir Mergements** Director Manager

VTP Captain Join Date: Location: Posts:

15-12-11 Your Mother 29,995

You'd need something that work's in 2009/2010, so Tapani 2.18 should work.

These start years should work patch to patch

Tapani 2.18 - 2009 (2005, 2001, 1997, 1993, 1989) Tapani 2.19 - 2010 (2006, 2002, 1998, 1994, 1990)

Tapani 2.20 & 2.21 - 2015 (2011, 2007, 2003, 1999, 1995, 1991)

Champman0102.co.uk Facebook Page 13000 followers and rising

#### **November 2020 Data Update Out Now**

#### ■ 08-06-17, 08:13 PM

Cam F o VIP

Join Date: Posts:

03-03-12 2,949

Same for me. I get the same when try to start as year 1993 with 2.18, crashes in December. Obviously my dream would be for 0001 with year 93,95 or 96 but if that isn't going to happen then to do it on 0102 would be second choice 🥲



#### □ 09-09-17, 06:46 AM

buddytheelf o Youth Team Player

Join Date: Posts:

13-08-17

#### Starting in the 16/17

So I play using the 3.9.68 version and have downloaded and installed the April 2017 data update. My question is, how do I get the game to start on the 16/17 season? It defaults back to 01/02 which I don't mind because the players are all updated but I'd like to know

This is probably a FAQ but I can't find the answer after a good look through the forum.

Thanks.

#### 09-09-17, 04:21 PM

saturn o Programmer

loin Date: Posts:

18-03-14 1,240

Use this patch.

#### 09-09-17, 09:47 PM

buddytheelf o

Youth Team Player

Join Date: Posts:

13-08-17

**Q** Originally Posted by **saturn** 

Use this patch.

Thank you.

I don't understand what you mean about the "exe's" though. Where do you find one? What's with the game speed?

#### □ 09-09-17, 10:05 PM

#66

Redknapp69 O Member of the Month Social Media Mod

Join Date: Posts: 03-03-12 28,262

read the full opening post and the "exe" are in the next post

#### 10-09-17, 07:56 AM

#67

### **buddytheelf** • Youth Team Player

Join Date: Posts: 13-08-17

Originally Posted by Redknapp69

read the full opening post and the "exe" are in the next post

I found the thread and read it yesterday and don't understand what the game speed means - x200, x20 etc. What difference does it make? I'll be brutally honest - I play the game. I love the game but when it comes to how it all works I don't give it a second thought.

#### 11-09-17, 03:03 PM

#68

Mark O Chairman

Join Date: Posts: 31-10-11 29,427

It'll change the speed of the commentary and such like. So x20 faster than it was when it was released.

#### 31-07-18, 08:59 PM

#69

#### Ryan1988 o

Join Date: Location: 31-07-18

Youth Team Player

Posts:

Northern Ireland

#### Issues running game in current year

Hi guys/gals,

Apologies if this is been answered a million times over but I have no clue how to get my game to run in 2018 or any year bar 2001/02 (default).

I have done all the updates and the data is all 100% current and correct. Unfortunately the game is running from 2001.

Many thanks and sincere apologies for any nuisance caused.

Ryan1988

#### 31-07-18, 10:12 PM

#7

GFRay O

Join Date: Location: Posts: 11-03-12 The Netherlands 5,651

originally Posted by Ryan1988

Hi guys/gals,

Apologies if this is been answered a million times over but I have no clue how to get my game to run in 2018 or any year bar 2001/02 (default).

I have done all the updates and the data is all 100% current and correct. Unfortunately the game is running from 2001.

Many thanks and sincere apologies for any nuisance caused.

Ryan1988

Use a tapani patch (found here: https://champman0102.co.uk/downloads.php?do=file&id=268). Set the starting year to 2017 though as the database is from the 17/18 season. Starting in 2018 will probably crash your game.

Go check out my YouTube channel with lots of CM 01-02 related video's!

■ 04-08-18, 10:19 PM #7

Ryan1988 o Youth Team Player

Join Date: 31-07-18 Location: Northern Ireland Posts: 4

originally Posted by GFRay 😈

Use a tapani patch (found here: https://champman0102.co.uk/downloads.php?do=file&id=268). Set the starting year to 2017 though as the database is from the 17/18 season. Starting in 2018 will probably crash your game.

Thanks GFRay for your reply.

I have downloaded this file numerous times and every time I open the file and try to extract the files it is saying the file is empty. There is absolutely nothing in the downloaded zip file.

Thanks again,

Ryan1988

■ 04-08-18, 11:14 PM #72

GFRay O

Join Date: 11-03-12 Location: The Netherlands Posts: 5,651

Originally Posted by Ryan1988

Thanks GFRay for your reply.

I have downloaded this file numerous times and every time I open the file and try to extract the files it is saying the file is empty. There is absolutely nothing in the downloaded zip file.

Thanks again,

Ryan1988

That is because your anti virus doesn't recognize the source and deletes the file before you can even use it.

Try turning off your anti virus and download it again.

Go check out my YouTube channel with lots of CM 01-02 related video's!

■ 05-08-18, 10:36 AM #73

Ryan1988 o

Youth Team Player

Join Date: Location: Posts: 31-07-18 Northern Ireland 4

originally Posted by GFRay 💟

That is because your anti virus doesn't recognize the source and deletes the file before you can even use it.

Try turning off your anti virus and download it again.

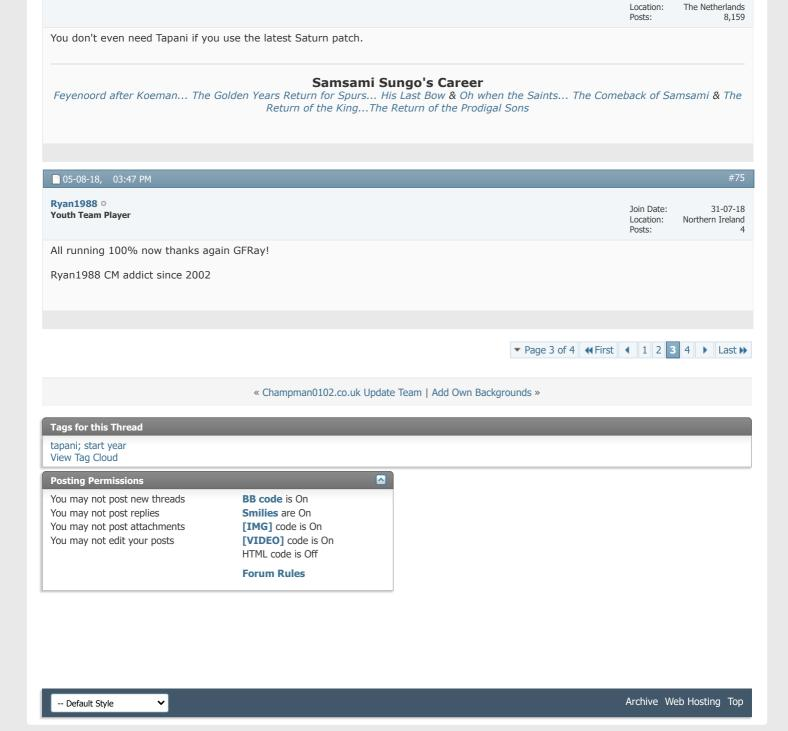
Thanks buddy will give that a go!

Cheers again,

Ryan1988

■ 05-08-18, 01:02 PM #74

samsami o



Join Date:

27-10-14

VIP

All times are GMT +1. The time now is 01:49 PM.

Powered by vBulletin® Version 4.2.5 Copyright © 2022 vBulletin Solutions Inc. All rights reserved.

© www.champman0102.co.uk

♠ Forum 

Archived Threads 

Change Start Date / Year

Results 76 to 99 of 99 Page 4 of 4 Hirst 1 2 3 4

Thread Tools▼

#### **Thread: Change Start Date / Year**

 129-11-18, 11:46 PM
 #76

 fbscene o Youth Team Player
 Join Date: Posts: 15-05-12 Posts: 15

#### Year Updater

# Can admin / mod move this to the correct section please. I so though I posted in the patch section.

So I decided to have a play with Champ. I must say it did bring back some memories! First one I ever played with the older brothers.

They however moved on to CM 03/04 by the time I started to get the hang of it hence why I do bits here and there for that version.

#### Anyway back to 01/02,

I asked a question in the chatbox about a year changer for 0102 but not have a reply, so I decided to make one.  $\bigcirc$ 





Last edited by fbscene; 29-11-18 at 11:56 PM. Reason: Wrong Section.

# jonnym1982 • Join Date: 29-12-12 Youth Team Player 29-13: 11

#### Starting a game in 2012

for various reasons I'd like to be able to start a game in 2012

most of the Tapani patches seem to crash the game after a year or so

does anyone have or know any way around this?

## © 05-03-19, 07:37 PM #78

Join Date: 08-09-15
0102Bet Mod Join Date: 08-09-15
Posts: 3,525

Can't personally vouch for it, but it sounds like this will do it: https://champman0102.co.uk/showthread.php?t=11734

Have you tried it? Seems you need to be using Oct 18 data, though (don't know what you're trying with).



Have you tried it? Seems you need to be using Oct 18 data, though (don't know what you're trying with).

https://champman0102.co.uk/downloads.php?do=file&id=155

or

https://champman0102.co.uk/downloads.php?do=file&id=136

2012/13 data

worth qa try, will post update



# Dermotron © Sir Mergements Director Manager VIP Captain You need to use a Tapani patch to update the start year. Data Updates is just data, it doesn't change the starting year

Champman0102.co.uk Facebook Page 13000 followers and rising

#### **November 2020 Data Update Out Now**

■ 05-03-19, 09:22 PM	#82
Dermotron O Sir Mergements Director Manager VIP Captain	Join Date: 15-12-11 Location: Your Mother Posts: 29,995
I've no idea how stable this patcher is at changing the year but it's another option $https://champman0102.co.uk/showthread.php? t=11661$	
Last edited by Dermotron; 05-03-19 at 09:28 PM.	
Champman0102.co.uk Facebook Page	

jonnym1982 • Join Date: 29-12-12

**November 2020 Data Update Out Now** 

Criginally Posted by **Dermotron** 

**Youth Team Player** 

You need to use a Tapani patch to update the start year. Data Updates is just data, it doesn't change the starting year

I know. I use the Tapani patches, but the game only lasts a year before crashing.

□ 07-03-19, 01:13 PM

jacobclear o

Not Needed at the Club

Join Date: Location: Posts:

20-09-18 Australia 1,725

Might seem boring but are you running as administrator?

■ 08-03-19, 08:47 PM

jonnym1982 o Youth Team Player

Join Date: Posts:

29-12-12 11

Originally Posted by jacobclear

Might seem boring but are you running as administrator?

Yes

To be clear on the problem; the various patches / updates i have installed all result in the following; the game starts in 2012 but crashes in june 2013

please advise if there is a way to fix this

If the more recent patches can all start in 2016/17/18, why is 2012 such a problem?

□ 08-03-19, 10:24 PM

Dermotron o Sir Mergements Director Manager

Captain

Join Date: Location: Posts:

Join Date:

Posts:

15-12-11 Your Mother 29,995

Running as admin on the Tapani won't do diddums for Jonny's issue

Jonny, you'll need a patch that works in either 2004, 2008, 2012, 2016, 2020, 2000 etc. From what I've read by others, this Tapani patch with work fine in 2016 so 2012 should be fine https://champman0102.co.uk/downloads.php?do=file&id=268. With the 2012 and 2013 data, you may need to make Yugoslavia a playable nation as they are one of the countries that can be selected to host the European Championships. When they are not there the game will crash

> Champman0102.co.uk Facebook Page 13000 followers and rising

**November 2020 Data Update Out Now** 

09-03-19, 12:56 PM

29-12-12

11

jonnym1982 o **Youth Team Player** 

**Q** Originally Posted by **Dermotron** 

Running as admin on the Tapani won't do diddums for Jonny's issue

Jonny, you'll need a patch that works in either 2004, 2008, 2012, 2016, 2020, 2000 etc. From what I've read by others, this Tapani patch with work fine in 2016 so 2012 should be fine https://champman0102.co.uk/downloads.php?do=file&id=268. With the 2012 and 2013 data, you may need to make Yugoslavia a playable nation as they are one of the countries that can be selected to host the European Championships. When they are not there the game will crash

Thanks for the rely.

I dont see Yugoslavia here (closest is croatia) or do you mean something in the editor?



11-03-19, 10:36 AM

**Dermotron** o Sir Mergements Director Manager VIP

Captain

Join Date: Location: Posts:

15-12-11 Your Mother 29,995

In the Editor. Add Europe as their continent, Save and start a new game

Champman0102.co.uk Facebook Page 13000 followers and rising

**November 2020 Data Update Out Now** 

12-03-19, 10:22 PM

jonnym1982 o **Youth Team Player** 

Join Date: Posts:

29-12-12

**Q** Originally Posted by **Dermotron** 

In the Editor. Add Europe as their continent, Save and start a new game

Looks like it is already

anyway i started a game and went on holiday, game went til 2029, so that probably worked

thanks for assisting.

23-03-19, 08:46 PM

jonnym1982 o Youth Team Player

Join Date: Posts:

Join Date:

29-12-12 11

**Q** Originally Posted by **jonnym1982** 

Looks like it is already

anyway i started a game and went on holiday, game went til 2029, so that probably worked

thanks for assisting.

nope lol

started a game, same settings as above, but got to 25 october 2013 and it crashed

fml

23-03-19, 10:13 PM

15-12-11

Dermotron o

Sir Mergements Director Manager

VIP Captain

This might work https://champman0102.co.uk/showthrea...541#post429541

You'll need to uninstall Tapani 2.21

Champman0102.co.uk Facebook Page 13000 followers and rising

**November 2020 Data Update Out Now** 

28-06-19, 09:38 AM

#92

Your Mother 29,995

gersparky o

Youth Team Player

Join Date: Posts:

Location:

Posts:

01-11-15

How do you edit year to start season 2019 again?

Hi, can anyone help with the above please I've forgot how to do it?

Cheers

28-06-19, 10:08 AM

#93

Dermotron O Sir Mergements Director Manager

Captain

Join Date: Location: Posts: 15-12-11 Your Mother 29,995

There is no stable working version of 2019 so you are best to stick with 2018/19 for now.

You can however start a new game in Brazil, Norway, Sweden, South Korea or Japan in 2019 (Dec 18, Jan 19 in game)

Champman0102.co.uk Facebook Page 13000 followers and rising

**November 2020 Data Update Out Now** 

#### 28-06-19, 12:52 PM

#9

gersparky o

Youth Team Player

Join Date:

01-11-15 3

Sorry that's what I meant 2018/19 season. When I start a new game it starts at 01/02 but I want to be able to change it to 2018/19? I have already downloaded the tapani patch

#### 28-06-19, 01:35 PM

#9

Dermotron O Sir Mergements Director Manager

Location: Posts:

Join Date:

15-12-11 Your Mother 29,995

VIP Captain

Run the patch and when it loads select 2018 as the start year.

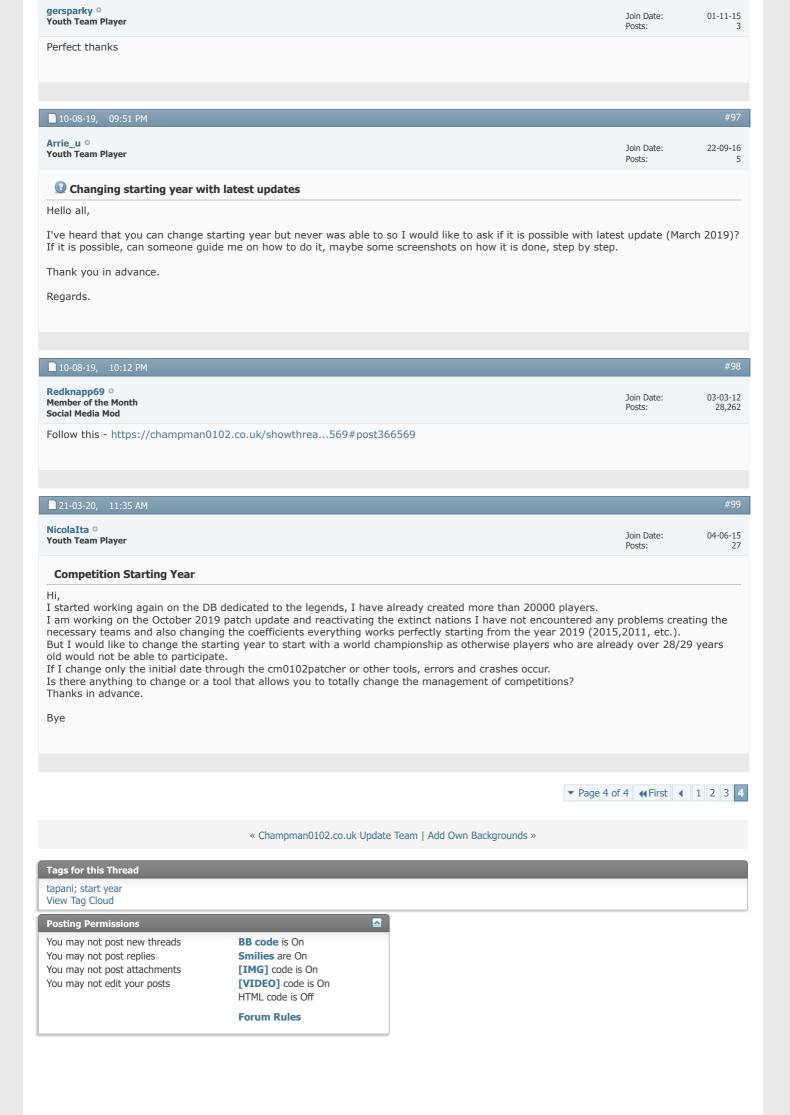
Alternatively check this out - https://champman0102.co.uk/showthread.php?t=12181 - you just need to download the folder at the bottom of post #1 and a exe from post #2

Champman0102.co.uk Facebook Page

13000 followers and rising

**November 2020 Data Update Out Now** 

■ 28-06-19, 01:53 PM #96



All times are GMT +1. The time now is 01:49 PM.

-- Default Style

Powered by vBulletin® Version 4.2.5 Copyright © 2022 vBulletin Solutions Inc. All rights reserved.

© www.champman0102.co.uk